TIOSL

Linear PIR smart sensor silvair

Overview

- · Bluetooth® Mesh
- 0-100 fc Range
- High tsensitivity PIR sensor
- DC 12V Power supply
- · Tunable white, dual-channel
- Zoning, Continuous, Dimming, Timmer Group control, Scene control
- Conforms with DLC NLC5 Cybersecurity Standards





Applications

Silvair's Bluetooth sensor provides automatic lightingcontrol for a variety of indoor applications. It can be mounted on any flat surface such as ceilingor fixture.

Typical applications include classrooms, private offices. conference rooms, lobbies corridors and any indoor areas.

Alternatively, the sensor can operate with a driver that has an auxiliary output (12V).

Silvair Mesh Controls: Qualified by Bluetooth for its Bluetooth Mesh 1.0.1 specification, the sensor connects to a Bluetooth mesh network and is accessed via the Silvair web portal or mobile app for configuration as well as subsequent parameter adjustments

User Interface: Using the mobile app, end users can then program length of delay time/wait time (this delay prevents the system from adjusting levels as a cloud passes by or another short environmental change happens), ramp and fade time, and other settings using these commissioning tools.

Dimming: The Bluetooth sensor transmits to a Silvair Fixture to sensor control LED drivers.

See Silvair Commissioning User Manual for more information.

Summary

Model:TL-SI-BPRN-DN-12-02 Input Voltage | Current Consumption: DC12V | 100mA max Mounting: Ceiling

Mounting Height: 20 Ft nominal

Measuring Range: 0-100 fc (0-1076 Lux)

Max Bluetooth Range¹ 165ft (50m)

Operating Temperature: -20°C to 55°C

Storage Temperature: -40°C to 80°C

Relative Humidity: 90-95% non-condensing at 30°C

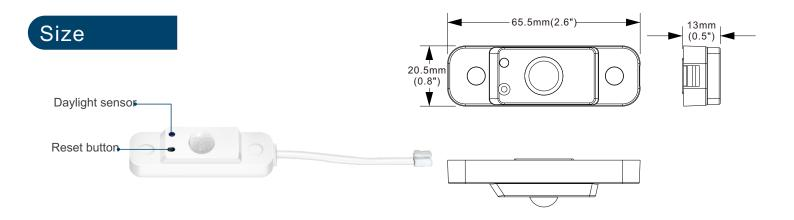
Color: White

Warranty: 5 years

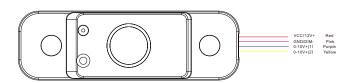
Note:

1. Bluetooth Range is highly dependent on the integration of fixtures, surrounding environment and conditions. It is recommended to conduct testing for range accuracy.

Project	
Location/Type	

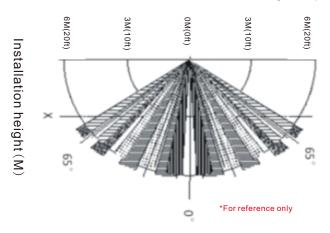


Wiring

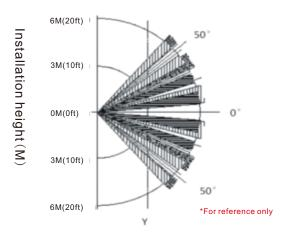


Sensor detection angle

Contest installation detection range map



Wall installation detection range map



Wiring circuit diagram

